

CLEANING | OUTDOOR COOKING | COOLING |

THOR IS BORN

At THOR Kitchen, we believe that greatness lies within each of us – waiting to be unleashed, waiting to ignite. That's why we're not just in the business of making appliances – we're in the business of igniting culinary creativity. Imagine stepping into your kitchen and feeling a surge of inspiration, a spark of creativity. Our innovative appliances are more than just tools – they're catalysts for self-expression, gateways to new possibilities, and vessels for your imagination. From our sleek range that turns cooking into an art form, to our versatile fridge that keeps your ingredients fresh and your dreams alive, every appliance is designed to empower you to be the best version of yourself. So go ahead, ignite your culinary creativity, and turn everyday meals into gourmet experiences with THOR Kitchen.

TABLE OF CONTENTS





19-50 74.2

COOLING 16 - 26

COOKING 4 - 15

CLEANING 27 - 28

OUTDOOR 29 - 33

ecore

3



GAS RANGES

THOR Kitchen Gas Ranges are stainless steel machines that are designed with professional features and functionality. With powerful burners, continuous grates and a commercial convection fan, these ranges take everything from prime rib to snicker doodles to the next level. Oh, and did we mention the 15,000 BTU griddle?

THOR

RANGE FEATURES




HIGH-POWERED BTU BURNERS



STORAGE SPACE (L SERIES)



EVEN HEAT BROILER



PORCELAIN INTERIOR




LARGE OVEN CAPACITY



CONVECTION FAN




PRO-STYLE KNOBS



GRIDDLE FEATURE (48 INCH ONLY)



CONTINUOUS COOKING GRATES



PORCELAIN SPILL TRAY



L SERIES RANGES GAS



LRG3001U

30" GAS RANGE - NAT GAS

4,000 - 18,000 BTU Cooktop Burners Oven Capacity: 4.55 cu. ft. Continuous Cast Iron Cooking Grates Tube Broil Burner: 10,000 BTU Bake Burner: 18,500 BTU Convection Fan Even Heat Broiler Storage Space Drawer



LRG3001ULP

30" GAS RANGE - LP GAS

4,000 - 18,000 BTU Cooktop Burners Oven Capacity: 4.55 cu. ft. Continuous Cast Iron Cooking Grates Tube Broil Burner: 10,000 BTU Bake Burner: 18,500 BTU Convection Fan Even Heat Broiler Storage Space Drawer

T SERIES RANGES GAS/ELECTRIC



TRG3601

36" GAS RANGE - NAT GAS

650 – 18,000 BTU Cooktop Burners 650 BTU Simmer Bake Burner Power: 22,000 BTU Broil Burner Power: 13,500 BTU Oven Capacity: 6.0 cu. ft. Continuous Cast Iron Cooking Grates Commercial Convection Fan (800W Heating Element)



TRG3601LP 36" GAS RANGE - LP GAS

650 – 18,000 BTU Cooktop Burners 650 BTU Simmer Bake Burner Power: 22,000 BTU Broil Burner Power: 13,500 BTU Oven Capacity: 6.0 cu. ft. Continuous Cast Iron Cooking Grates Commercial Convection Fan (800W Heating Element)



RSG36

36" GAS RANGE -SS - NAT GAS

Max BTU - 18,000 BTU Tilt Panel Touch Control Continuous Cooking Grates High-Performance Burners White Projector Light on Panel True Convection Fan Telescopic Racks Powerful Broil Burner



RSG36LP

36" GAS RANGE-SS - LP GAS

Max BTU - 18,000 BTU Tilt Panel Touch Control Continuous Cooking Grates High-Performance Burners White Projector Light on Panel True Convection Fan Telescopic Racks Powerful Broil Burner



RSG36B

36" GAS RANGE -BLACK - NAT GAS

Max BTU - 18,000 BTU Tilt Panel Touch Control Continuous Cooking Grates High-Performance Burners White Projector Light on Panel True Convection Fan Telescopic Racks Powerful Broil Burner



RSG36BLP

36" GAS RANGE -BLACK - LP GAS

Max BTU - 18,000 BTU Tilt Panel Touch Control Continuous Cooking Grates High-Performance Burners White Projector Light on Panel True Convection Fan Telescopic Racks Powerful Broil Burner

COOKTOPS

THOR Kitchen's Professional Drop-In Gas Cooktops are equipped to handle everything from simple dishes to haute cuisine, and the sleek design complements any kitchen design. This is the professional cooktop that will keep your passion for cooking forever aflame.

COOKTOPS GAS



TGC3601

36" GAS COOKTOP (LP CONVERSION KIT INCLUDED)

Six Burners Two High-Intensity 18,000 BTU Power Burners: 6,000-18,000BTU Continuous Cast Iron Cooking Grates Automatic Electric Ignition Professional Illuminated Knobs Wok Ring Included



TGC3001

30" GAS COOKTOP (LP CONVERSION KIT INCLUDED)

Four Burners One High-Intensity 18,000 BTU Power Burner: 9,000-18,000BTU Continuous Cast Iron Cooking Grates Automatic Electric Ignition Professional Illuminated Knobs Wok Ring Included

COOKTOP FEATURES



4-W 6 HIGH-INTENSITY BURNERS



AUTOMATIC ELECTRIC IGNITION



PROFESSIONAL ILLUMINATED KNOBS



LIQUID PROPANE OPTION



CONTINUOUS COOKING GRATES



WOK RING

ELECTRIC + INDUCTION COOKTOPS

THOR Kitchen's Professional Electric Cooktops offer powerful, precise heat at the touch of a button to slowly simmer sauces or quickly boil large pots of water. Our Induction Cooktops technology combines the temperature responsiveness of a gas cooktop with the fast performance of an electric cooktop. Also, depending on your needs, induction is inherently more energyefficient and features faster heat-up times. The sleek design complements any kitchen and perfectly balances style, convenience, and power.

COOKTOP FEATURES



SYNC BURNER



4 - 5 RADIANT ELEMENTS



ELECTRIC + INDUCTION

Ima



TOUCH GLASS CONTROLS

COOKTOPS ELECTRIC/INDUCTION



TIH36

36" INDUCTION COOKTOP

Elements: 5 One 11-inch 2,300/3,700 Watt Element Two 9-inch 1,800/2,100 Watt Elements Two 7-inch 1,200-1,500 Watt Elements 9 Power Levels Power Boost Touch Controls Residual Heat Indicators and Lock



TEC36

36" ELECTRIC COOKTOP

Fuel Type: Electric Elements: 5 Power Settings: 9 Voltage/Frequency/Amps: 240/60Hz/40A Power Elements: 600W- 3600W Controls: Touch Control with Red LED Cooktop Material: Ceramic Glass Timer Function: 99 Mins Max



ELECTRIC THOR WALLOVEN

6.22

With professional design and performance, the THOR Kitchen 30 Inch Professional Self-Cleaning Electric Wall Oven adds power and a modern accent to your kitchen. This 4.8 cubic foot oven offers the functionality to bake, convection bake, convection roast, broil, heat and keep food warm like a professional chef. The stainless steel finish seamlessly matches your existing appliances and the touch glass control panel makes changing temperatures and settings easy. The Warming Drawer provides flexible temperatures control with a sleek stylish design.

WALL OVEN + WARMING DRAWER ELECTRIC



HEW3001

30" SINGLE OVEN

Touch Glass Control Panel White LED Display Multiple Cooking Modes Hidden Bake Element Broil Power: 3,500W Bake Power: 3,000W Large Oven Capacity: 4.8 cu. ft. Stainless Steel Exterior Self-Cleaning Function Easy-to-Clean Interior



TWD3001

30" WARMING DRAWER

Flexible Temperature Control Multiple Modes Sleek Design Humidity Control Hidden LCD Display and Controls Soft Close Drawers Three Serving Pans Included Drawer Open Alarm

WALL OVEN FEATURES





TOUCH GLASS CONTROL PANEL



MULTIPLE CONVECTION MODES



HIDDEN BAKE ELEMENT



POWER & CONTROL



LARGE OVEN CAPACITY



STAINLESS STEEL EXTERIOR

MICROWAVES 8 SPEED OVENS

Calling all "microwave chefs," the THOR Kitchen 24 & 30-inch Microwave Drawers and Speed Ovens offer all of the luxury features you'd expect from a premium appliance. Multi-power levels for precision heating and multiple unique easy-touse food prep functions including popcorn, melting chocolate, and defrost.

SPEED OVENS



TM030H

30" BUILT - IN MICROWAVE

Powerful Performance Spacious Capacity: 1.6 cu ft. Ceramic and Enamel Turntable Sleek Design Air Fry Capabilities

51





REFRIGERATION

YOUR FRENCH VANILLA DOWN BELOW SHOULD NEVER SMELL LIKE YOUR FRESH SALMON UP ABOVE.

Let's keep everything as cool, crisp, cold and/or frozen as the recipes call for, shall we? Answering the call is our freestanding refrigerators. Inside where the magic happens, you'll find two freezer drawers, a full-width chiller drawer and a Triple or Twin Cooling system that separates the refrigerator and freezer zones. Moisture, odor transfer and freezer burn, gone. Compliments on meals, way, way up.



TRF3601FD

36" FREESTANDING FRENCHDOOR REFRIGERATOR WITH DISPENSER

Storage Space: 21.6 cu ft. Flex Drawers Two Crisper Drawers Triple-Tech Cooling System Counter-Depth Gallon Door Bins Ice and Water Dispenser Door Alarm Fingerprint Resistant Stainless Steel Finish Adjustable Racks and Shelves Automatic Ice-Maker Super Freezing and Cooling Function Water Filtration Individual Ice Maker Cooling Control Showcase LED lighting



REFRIGERATION FEATURES





STORAGE SPACE



TRIPLE OR DUAL-TECH COOLING SYSTEM



ICE & WATER DISPENSER



ADJUSTABLE RACKS & SHELVES



ENERGY STAR CERTIFIED



FLEX DRAWER



FINGERPRINT RESISTANT



SUPER FREEZING AND COOLING



WATER FILTRATION (TRF3601FD ONLY)



CRISPER DRAWERS



COUNTER-DEPTH



SHOWCASE LED LIGHTING



FREEZER DRAWERS

BUILT-IN REFRIGERATION

1 Pros

Experience the seamless integration of our panel-ready built-in refrigerators, designed to align perfectly with your cabinetry for a fully personalized and streamlined kitchen look. These refrigerators blend effortlessly into your kitchen's design, providing a sleek and modern aesthetic without compromising on functionality. Enjoy the benefits of advanced cooling technology and spacious storage, all while maintaining a cohesive and sophisticated kitchen environment. Elevate your kitchen with the elegance and efficiency of our built-in refrigerators, where design meets performance.



XRF3016BBP

30" BUILT-IN PANEL READY REFRIGERATOR COLUMN

Total Capacity: 16.1 cu ft. Refrigerator Capacity: 11.6 cu ft. Freezer Capacity: 4.5 cu ft. Touch Control Digital Display Soft Close Drawers Customized Modes (Sabbath/Holiday/Eco) Interior Water Dispenser Height Adjustable Shelves Spill Proof Glass Shelves LED Interior Lighting Field Reversible Door Ultra Quiet Operation at 43dBA Appliance Leveling Capability

BUILT-IN REFRIGERATION FEATURES



PANEL-READY DESIGN



INTERIOR WATER DISPENSER



WATER FILTER



SOFT-CLOSE DRAWERS



HEIGHT-ADJUSTABLE SHELVES



DIGITAL DISPLAY

UNDERCOUNTER REFRIGERATOR, FREEZER, & BEVERAGE COOLERS

THOR Kitchen's 24 Inch UNDERCOUNTER Refrigerator Drawers are freestanding and rated for both indoor and outdoor use. So, add it to the man cave or keep it out by the grill. With sleek stainless steel designs, LED lighting, and soft close drawers, how can something meant to refrigerate look so darn hot?

UNDERCOUNTER



TRF24U

24" UNDERCOUNTER INDOOR/OUTDOOR REFRIGERATOR DRAWERS

Indoor and Outdoor Rated Large Storage Space: 5.4 cu ft. Two Soft Close Drawers Convection Cooling System Quiet Operation at 44dBA Touch Control with Blue LED Display Fingerprint Resistant Finish Easy Installation Adjustable Leveling Legs



TRZ24U

24" UNDERCOUNTER INDOOR/OUTDOOR FREEZER DRAWERS

Storage Space: 3.36 cu. ft. Indoor and Outdoor Rated Convection Cooling System Soft Close Drawers Touch Control with Blue LED Display Quiet Operation at 46dbA Fingerprint Resistant Finish Adjustable Leveling Legs



WINE COOLERS

What is a perfectly cooked masterpiece without the perfectly preserved wine pairing? THOR Kitchen offers a wide range of models with important attention to detail to best accommodate your wine preservation requirements and personal taste—in wine, as well as décor. Our Single and Dual Zone Wine Coolers can be used for entertaining indoors .

WINE COOLER FEATURES





PRECISE TEMPERATURE CONTROL



FULL-EXTENSION RACKS




SABBATH MODE



BOTTLES AND CANS



LARGE STORAGE CAPACITY



INTERIOR LIGHTS



CHARCOAL FILTRATION SYSTEM



FREESTANDING



DUAL TEMPERATURE ZONES



SECURITY LOCK



DOOR ALARM



WOODEN OR WIRE SHELVES

WINE COOLERS



TBC2401DI 24" WINE AND REFRIGERATOR 2 DOOR UNDERCOUNTER

21 Bottles (Left Zone) 74 Cans (Right Zone) Left Temperature Zone 41-65°F Right Temperature Zone: 38-65°F Charcoal Filtration System Fan Assisted Cooling Seamless Stainless Steel Door Frame Dual Pane Tempered Glass Blue LED Interior Lighting No Frost Design



TWC2403DI 24" BIG WINE COLUMN

Bottle Capacity: 162 Bottles Temperature Zone: 41-64°F Precise Temperature Control Digital Touch Control with LED Readout Multi-Color LED Interior Lighting Sabbath Mode Charcoal Filtration System 13 Natural Beech Wood Shelves Full-Extension Racks 304 Stainless Steel Security Lock Door Alarm



ICE MAKER

An entertainer's dream, the 15 inch Built-In Ice Maker is the perfect complement to any home refrigeration suite. Keep plenty of fresh ice on hand with an icemaker that produces 50 pounds of ice a day and stores up to 25 pounds of ice in a large capacity bin. Featuring a built-in pump, the Ice Maker is easy to install in any kitchen or residential wet bar.



TIM1501 15" ICE MACHINE

Ice Shape: Cube 50 lbs. of Ice Production per Day 26.5 lbs. Ice Storage Capacity Removable Basket Automatic Ice Level Control/Shutoff

ICE MAKER FEATURES



BUILT-IN PUMP



AUTOMATIC SHUT-OFF



STEADY PRODUCTION



AUTOMATIC DEFROST



AMPLE STORAGE



MULTIPLE DESIGN OPTIONS





LED LIGHTING



ENERGY STAR CERTIFIED

WINE COOLERS



DISHWASHERS

Whether you're entertaining for one or hosting a full-blown dinner party, things generally get a little messy. And that's where a THOR Kitchen dishwasher is a thing of beauty. You'll find useful features like a multiple filtration system for optimal performance using less water and energy. And a Smart Wash System that actually determines the cycle to use depending on the soil level of the load. It's a well-crafted machine that never met a meal it didn't love.



DW24X8BA99 24" DISHWASHER -SS


Noise Level: 49 dBa Three-Tiered Spay Arms Wine Glass Bracket Height-Adjustable Upper Basket Status Indicator Lights Interior Led Lighting Volts: 120 V Amperage: 15 Amps



DW24X8BA00

24" DISHWASHER -BLACK

Noise Level: 49 dBa Three-Tiered Spay Arms Wine Glass Bracket Height-Adjustable Upper Basket Status Indicator Lights Interior Led Lighting Volts: 120 V Amperage: 15 Amps



CUSTOMIZE YOUR SPACE AND ENTERTAIN LIKE A BOSS!



Beef up your outdoor kitchen with THOR Kitchen's Modular Outdoor Kitchen Suite. The suite features a sleek, masculine design aesthetic with recessed handles and large surface areas. The modular nature of the suite allows you the flexibility to arrange the pieces in any configuration. The six-piece suite also has the option to incorporate THOR's 24-inch Indoor/Outdoor Undercounter Refrigerator Drawer or Freezer Drawer. #cooklikeagod

BBQ GRILL 4-Burner Gas Grill **REFRIGERATOR CABINET** Add Refrigerator Drawers or Freezer Drawer

GRILL CABINET BBQ Grill Cabinet with Storage **STORAGE CABINET** Corner Cabinet with Extra Storage

OUTDOOR SINK Stainless Steel Sink Cabinet

PIZZA OVEN Stainless Steel Pizza Cabinet

OUTDOOR KITCHEN SUITE



MK04SS304 32" OUTDOOR GAS GRILL

This powerful grill has one 13,000 BTU infrared burner and three 12,000 BTU tube burners, giving you full control to create hot and cool areas on your 'que. It also features a 10,000 BTU rear infrared rotisserie burner, because rotating a bird keeps it juicy.

Liquid Propane/Natural Gas Infrared Rotisserie Burner LED Knob Lights 3-Inch Fixed Casters *This grill is designed for use with an LP gas tank. Four Burners 1 x 13,000 BTU, 3 x 12,000 BTU 304 Stainless Steel 32 1/16" x 10.5" (Grill Cover) x 26"Oven



MK03SS304

GRILL BASE (CABINET)

The THOR Kitchen 32 Inch Grill Cabinet is designed to hold our 4-Burner Built-in Propane Gas Island Grill (not included). With two storage drawers and a bottom storage cabinet, it offers extra space to keep your grilling essentials, chef towels and cleaning supplies.

Storage Drawers Recessed Handles 3-Inch Fixed Casters 304 Stainless Steel 32 1/16" x 38" x 25"



MK01SS304 OUTDOOR SINK

The stainless steel sink cabinet elevates your outdoor kitchen game as a place to rinse your fresh ingredients before cooking, thaw prepared proteins, and wash your grilling utensils after barbecuing a delicious meal. It features extra cabinet space, a built-in spice rack, and a convenient bottle opener so you can enjoy a brew while you 'que.

Extra Storage Bottle Opener Storage Tray 3-Inch Fixed Casters 304 Stainless Steel 32" x 38" x 25"



MK02SS304 REFRIGERATOR CABINET

The THOR Kitchen 35 Inch Refrigerator Cabinet Module is designed to house our 24-inch Indoor/Outdoor Undercounter Refrigerator Drawer or Freezer Drawer (appliances not included). It provides additional counter space for you to season ingredients, chop produce and rest your steaks after searing to a perfect medium-rare.

Counter Space Appliance Cabinet 3-Inch Fixed Casters 304 Stainless Steel 35 3/16" x 38" x 26" Fit Refrigerator Drawer or Freezer Drawer



MK06SS304

CORNER CABINET

The THOR Kitchen Corner Cabinet Module is what you need if you're looking to add an angle to your outdoor kitchen, such as making an L-shape so the modular suite will fit on your back patio. An extra large storage cabinet is the perfect place to store your grilling essentials and cleaning supplies.

Counter Space Extra Large Storage Cabinet 3-Inch Fixed Casters 304 Stainless Steel 43" x 24" x 38"



MK0755304

PIZZA OVEN

The THOR Kitchen Wood Burning Pizza Oven adds smokey and savory flavor to any recipe, featuring a classic ceramic pizza stone and flue damper to control heat flow. It comes equipped with a pizza cutter, pizza peel, pizza/pie server, brush – and has a handy accessories rack to store it all (What is an artist without his tools?).

Ceramic Pizza Stone Chimney (Flue Damper) Extra Large Storage Cabinet 3-Inch Fixed Casters Pizza Cutter and Peel Pie Server and Brush 304 Stainless Steel 27 7/8" x 56 1/2" x 25"



HP001S PIZZA OVEN

The THOR Kitchen Wood Burning Pizza Oven adds smokey and savory flavor to any recipe, featuring a classic ceramic pizza stone and flue damper to control heat flow. It comes equipped with a pizza cutter, pizza peel, pizza/pie server, brush – and has a handy accessories rack to store it all.

Stainless Steel 430.

Refractory bricks with a thickness of 1.5 cm, inside the oven. Built-in thermometer with temperature range of 37.78°C / 371.11°C. Heating time: 5 minutes. Chimney with heat regulator. Cooking area: 0.48m² (64cm * 75cm). Fixed wheels of 2×3" with rotating lock of 2×3" and 2 height adjusters. Includes Pizza Cutter, Server, Steel Shovel, and Cleaning Brush. Drawer at the bottom to collect ash. Product Dimensions: 78 * 77.2 * 20.02cm. Net Weight: 62 KG.



Oficinas Corporativas Artexa Cañón Grande 7720, Col. La Estanzuela Monterrey, N.L. 64984 T: (81) 8625 5000 info@artexa.com

Homero 1433 Mezzanine Col. Polanco II Secc. Delegación Miguel Hidalgo, Ciudad de México 11540 T: (81) 8625 5090 / 5091 citas@artexa.com

Taller de Arquitectura Artexa Rubén Darío 1533 Piso 6B Col. Providencia Sección 4 C.P. 44639 Guadalajara, Jalisco.







